edmentum

1st Grade Worksheet Bundle:

Printable worksheets that include multiple subjects from a variety of our online solutions, including Study Island, EducationCity, and ReadingEggs



Math Activities







Match each clock to the words that tell its time.

- 1 four o'clock
- 2 nine o'clock
- 3 eleven o'clock
- 4 three o'clock
- **5** one o'clock
- 6 eight o'clock
- welve o'clock
- 8 ten o'clock
- 9 seven o'clock
- five o'clock
- six o'clock
- 12 two o'clock

























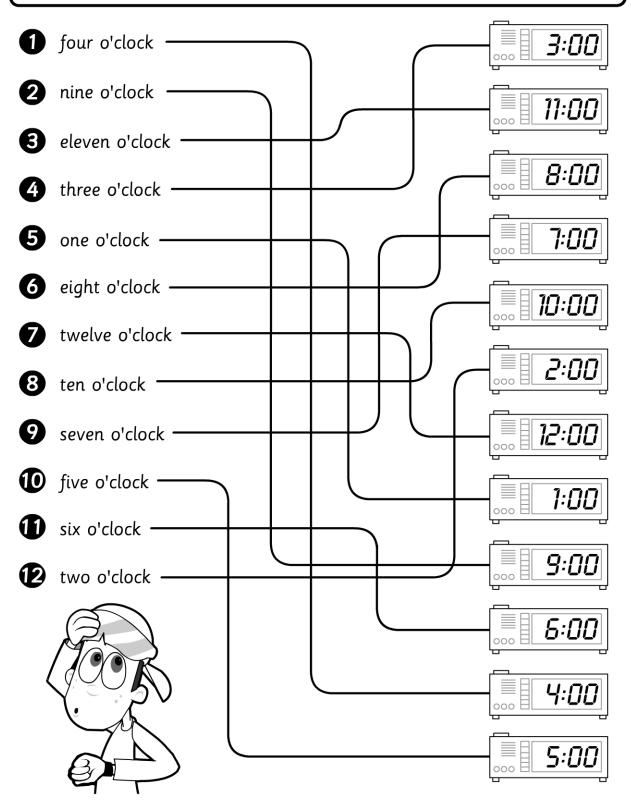









Match each clock to the words that tell its time.







Color the alien lamps that total 3 red Color the alien lamps that total 4 blue Color the alien lamps that total 5 green Color the alien lamps that total 10 yellow




Copy these pairs of numbers into the table below. Can you think of any other pairs? Add them to the table.

Pairs that total 3	Pairs that total 4	Pairs that total 5	Pairs that total 10





Color the alien lamps that total 3 red Color the alien lamps that total 4 blue Color the alien lamps that total 5 green Color the alien lamps that total 10 yellow




Copy these pairs of numbers into the table below. Can you think of any other pairs? Add them to the table.

Pairs that total 3	Pairs that total 4	Pairs that total 5	Pairs that total 10
<u>2+1</u>	2+2	2+3	<u>5+5</u>
1+2	<u>3+1</u>	<u>3+2</u>	<u>7+3</u>
<u>3+0</u>	<u>0+4</u>	4+1	6+4

Study Island 1st Grade Math - Length

Question 1.

How many fish hooks long is the fish?




Question 2.

How many erasers long is the rainbow sticker?



Question 3.

How many hands long is the horse?



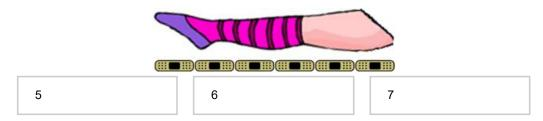
Question 4.

How many bones long is Lucky's doghouse?



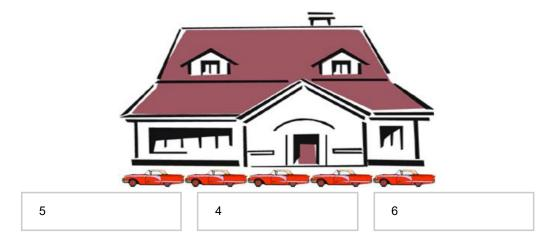
Question 5.

How many bandages long is Katie's leg?



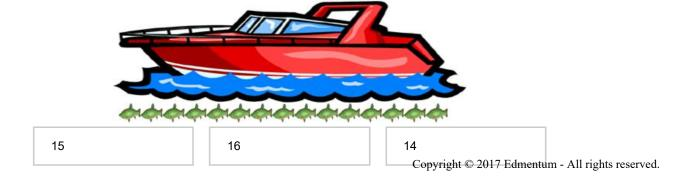
Question 6.

How many cars long is Mr. Johnson's house?



Question 7.

How many fish long is the boat?



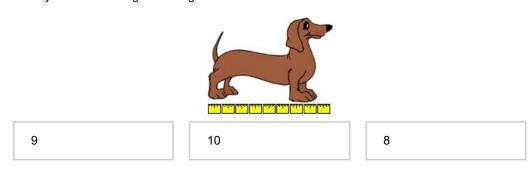
Question 8.

Use the ruler in the toolbar to measure the objects and put them in order from longest to shortest.



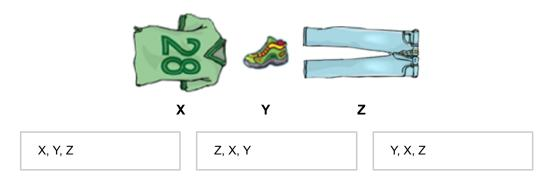
Question 9.

How many inch marks long is the dog?



Question 10.

Use the ruler in the toolbar to measure the objects and put them in order from shortest to longest.



Explanations

1.	There are 8 fish hooks end-to-end along the fish, so the fish is 8 fish hooks long.
2.	There are 3 erasers end-to-end along the sticker, so the rainbow sticker is 3 erasers long.
3.	There are 15 hands end-to-end along the horse, so the horse is 15 hands long.
4.	There are 7 bones end-to-end along the doghouse, so Lucky's doghouse is 7 bones long.
5.	There are 6 bandages end-to-end along Katie's leg, so her leg is 6 bandages long.
6.	There are 5 cars end-to-end along the house, so Mr. Johnson's house is 5 cars long.
7.	There are 15 fish end-to-end along the boat, so the boat is 15 fish long.
8.	Use the ruler to measure the objects.
	The paddle is 1 inch long.
	The hockey stick is 3 inches long.
	The hockey stick is 3 inches long. The bat is 2 inches long.
9.	The bat is 2 inches long.
	The bat is 2 inches long. So, the order of the objects from longest to shortest is hockey stick, bat, paddle, or Y , Z , X . There are 9 inch marks end-to-end along the dog,
	The bat is 2 inches long. So, the order of the objects from longest to shortest is hockey stick, bat, paddle, or Y, Z, X. There are 9 inch marks end-to-end along the dog, so the dog is 9 inch marks long.
	The bat is 2 inches long. So, the order of the objects from longest to shortest is hockey stick, bat, paddle, or Y , Z , X . There are 9 inch marks end-to-end along the dog, so the dog is 9 inch marks long. Use the ruler to measure the objects.
	The bat is 2 inches long. So, the order of the objects from longest to shortest is hockey stick, bat, paddle, or Y , Z , X . There are 9 inch marks end-to-end along the dog, so the dog is 9 inch marks long. Use the ruler to measure the objects. The shirt is 4 centimeters long.
	The bat is 2 inches long. So, the order of the objects from longest to shortest is hockey stick, bat, paddle, or Y, Z, X. There are 9 inch marks end-to-end along the dog, so the dog is 9 inch marks long. Use the ruler to measure the objects. The shirt is 4 centimeters long. The shoe is 2 centimeters long.

Answers<0 cyj '/'Ngpi yj

- 1. A
- **2.** B
- **3.** A
- **4.** B
- **5.** B
- **6.** A
- **7.** A
- **8.** A
- **9.** A
- **10.** C



Reading and Literacy

Study Island 1st Grade Reading - Retelling Stories

Question 1.

Read the story below. Then, answer the question.

Remi the dog likes riding in cars. The Walton family takes him to many places. Remi goes to the park. He goes to the lake. Remi always wants to jump into the car.



What is the best way to retell the story?

Remi likes to go places in the car.

Remi likes to swim at the lake.

Remi likes to chase all the cars.

Question 2.

Read the story below. Then, answer the question.

Simon has a cat named Oscar. Simon likes to play with his toy car. Oscar likes riding on the toy car. This makes Simon laugh. They have fun together.



Click on the sentence that best retells the story.

Simon likes to laugh at his cat Oscar.

Simon likes when Oscar rides on the car.

Simon likes riding on his toy car with Oscar.

Question 3.

Read the story below. Then, answer the question.

Ted and his parents played cards. His parents said they would buy him ice cream if he won. Ted tried his best. He won the card game. Ted's parents took him out for ice cream.



Which best retells the story?

Ted plays cards with his parents.

Ted's parents buy him ice cream.

Ted wins a game and gets ice cream.

Question 4.

Read the story below. Then, answer the question.

Randy had a snowball fight with his friends. One snowball hit his face really hard. This made Randy cry.



Click on the sentence that best retells the story.

Randy and his friends have a snowball fight.

Randy's snowball hits his friend's face.

Randy is upset when a snowball hits him.

Question 5.

Read the story below. Then, answer the question.

Janna wants to buy her mom a pot. Her mom's birthday is in three days. Her mom likes the color blue. So, Janna buys the blue pot.



Which best retells the story?

Janna buys something for her mom's birthday.

Janna thinks the blue pot is pretty.

Janna cannot find anything to buy.

Question 6.

Read the story below. Then, answer the question.

Shawn likes being mean. He took one of his sister's dolls. He tied the doll to a toy spaceship. The spaceship shot up into the air with the doll. His sister did not find it funny.



Click on the sentence that best retells the story.

Shawn likes to make spaceships.

Shawn makes his sister cry.

Shawn is mean to his sister's doll.

Question 7.

Read the story below. Then, answer the question.

Landon saw a fish swimming. Landon thought the fish was a toy. He put his hand into the water. He tried to grab the fish. But he could not catch it.



Which best retells the story?

Landon sees a toy fish swimming.

Landon tries to catch the fish but cannot.

Landon wants to catch the fish.

Question 8.

Read the story below. Then, answer the question.

Eddie hid behind a dinosaur. His sister Beth walked by the dinosaur. Eddie roared loudly at his sister. Beth thought it was the dinosaur. She got scared and jumped into the air.



Which best retells the story?

Eddie scares his sister Beth.

Eddie roars loudly at his sister.

Beth jumps high into the air.

Question 9.

Read the story below. Then, answer the question.

Melissa has long hair. She asked her grandma to fix her hair. She wanted it pulled back. Her grandma finished. Melissa looked at it and liked it.



Which best retells the story?

Melissa's grandma fixes Melissa's hair.

Melissa's grandma likes Melissa's long hair. Melissa's grandma wants to cut Melissa's hair.

Question 10.

Read the story below. Then, answer the question.

Cassie tried and tried to close her bag. She even tried sitting on it. The bag would not close. She had to ask her dad for help. He was able to close it.



Click on the sentence that best retells the story.

Cassie is going to see her grandparents.

Cassie has to take clothes out of her bag.

Cassie's dad helps her close her bag.

Answers: Reading - Retelling Stories

- 1. A
- **2.** B
- **3.** C
- **4.** C
- **5.** A
- **6.** C
- **7.** B
- **8.** A
- **9.** A
- **10.** C

Explanations < Tgcf lpi '/'Tgvgnlpi 'Uvqt lgu

- 1. When you retell a story, you are telling it again in a shorter way. The story is about a dog that goes a lot of places in the car. He really likes this. The best way to retell the story is to say, "Remi likes to go places in the car."
- 2. When you retell a story, you are telling it again in a shorter way. The story is about a boy that has a cat that likes to ride on a toy car. The boy thinks this is funny. The best way to retell the story is to say, "Simon likes when Oscar rides on the car."
- 3. When you retell a story, you are telling it again in a shorter way. The story is about a boy who plays cards with his family. He wins the game. Because he wins, his parents buy him ice cream. The best way to retell the story is to say, "Ted wins the game and gets ice cream."
- 4. When you retell a story, you are telling it again in a shorter way. The story is about a boy who gets hit in the face with a snowball. The best way to retell the story is to say, "Randy is upset when a snowball hits him."
- 5. When you retell a story, you are telling it again in a shorter way. The story is about a girl who is shopping for her mom's birthday. She finds a blue pot to buy for her mom. The best way to retell the story is to say, "Janna buys something for her mom's birthday."
- 6. When you retell a story, you are telling it again in a shorter way. The story is about a boy who takes his sister's doll. He ties it to a toy spaceship. The best way to retell the story is to say, "Shawn is mean to his sister's doll."
- 7. When you retell a story, you are telling it again in a shorter way. The story is about a boy who wants to catch a fish. He is not able to get the fish. The best way to retell the story is to say, "Landon tries to catch the fish but cannot."
- 8. When you retell a story, you are telling it again in a shorter way. The story is about a boy who uses a dinosaur to scare his sister. The best way to retell the story is to say, "Eddie scares his sister Beth."
- 9. When you retell a story, you are telling it again in a shorter way. The story is about a girl whose grandma fixes her hair. The best way to retell the story is to say, "Melissa's grandma fixes Melissa's hair."
- 10. When you retell a story, you are telling it again in a shorter way. The story is about a girl who cannot close her bag. She goes to her dad for help. The best way to retell the story is to say, "Cassie's dad helps her close her bag."



Name:			

Syllables

How many syllables does each word have?

- 1. Fish _____
- 2. Pear _____
- 3. Chicken _____
- 4. Spaghetti _____
- 5. Cheese _____
- 6. Candy _____
- 7. Bread _____
- 8. Carrot _____
- 9. Tomato _____
- 10.Lion _____

- 11. Kangaroo _____
- 12. Peas _____
- 13. Corn _____
- 14. Puppy _____
- 15. Cookie _____
- 16. Duck _____
- 17. Lettuce _____
- 18. Soup _____
- 19. Hamburger _____
- 20. Apple _____

Answers

- 1. 1
- 2. 1
- 3. 2
- 4. 3
- 5. 1
- 6. 2
- 7. 1
- 8. 2
- 9. 3
- 10.2
- 11.3
- 12. 1
- 13. 1
- 14.2
- 15.2
- 16.1
- 17.2
- 18. 1
- 19.3
- 20.2



studyisland.com info@studyisland.com





Beat the Bomb

Nar	me		[Date
0	Add the missing lette	ers.		E Ch
	• A f _ n keeps us of	cool in summer.	(i or a)	
	• I see little tiger c	bs at the zoo.	(a or u)	
	• Jack ch ps the	wood for the fire.	(e or o)	
	• Ice cream will m	It in the sun.	(u or e)	
2	Unscramble the lette	ers to name the pictu	ıres.	
	phsi	roehs	ctisk	eahlw
3	Make six words by jets of the six words by jet	oining a top and bot	tom letter thro	ough the ee.
	(k) (p) (1)	n —		
4	Write the rhyming we	ords.		
	c ake	ride		s hip
	m	s	_ wh _	
	r	w	_ tr	
	t	h	sl	





Write the first letter of each picture then spell your own word.















Beat the Bomb

Nar	me		Date	
0		pound word in each sent		
	-	-		
		nay see a rain i		
		the beach this week		
		took us to a foot	_game.	
	 I clean my teeth 	with a tooth		
2	Complete the word	ls then read them to a frie	end.	
	Add '-dle'	Add '-ble'	Add '-gle'	
	bun	tum	jug	
	cud	bub	wig	
	sad	wob	tin	
3	She is the best stWe go to the be	ords and jam on my toas w in the poeach for our su on your feet to keep	ool. holidays.	
4	Name the pictures.			
3	Spelling Challenge	Use the letters in this w	ord to make new words.	
		rec	ıding	

My score:

Score five points for each correct word.



Beat the Bomb

Worksheet A

- fan, cubs, chops, melt
- 2 ship, horse, stick, whale
- 3 seek, seep, seen, seed, feel, feed, keep, keel, keen, week, weep, weed
- 4 cake: make, rake, take; ride: side, wide, hide; ship: whip, trip, slip



Answers will vary.

Worksheet B

- nainbow, weekend, football, toothbrush
- 2 bundle, cuddle, saddle; tumble, bubble, wobble; juggle, wiggle, tingle
- 3 butter, swimmer, summer, slippers
- 4 bone, snowman, candle, snail, ladder



Spelling Challenge reading

2 letters: ad, an, in

3 letters: age, aid, air, and, are, den, die, dig, din, ear, end, era, ide, ire, nag, rag, ran, red, rid, rig

4 letters: aged, aide, arid, dare, darn, dean, dear, dine, ding, dire, drag, earn, gain, gear, grid, grin, idea, near, rage, raid, rain, rang, read, rein, rend, ride, rind, ring

5 letters: aired, anger, deign, diner, dirge, drain, grade, grain, grand, grind, raged, range, reign, ridge

Homophones



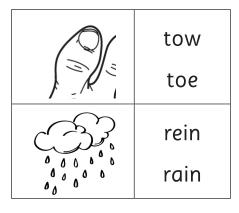
1. Copy each list word.

sale	steal	sight	
sail	flee	site	
meet	flea	toe	
meat	hole	tow	
plane	whole	rain	
plain	pray	rein	
steel	prey		

2. Circle the right word.

	flea flee
0000	plane plain
	meet meat

hole
whole
sail
sale
steel
steal



3. Missing word.

The	_. landed safely a	t the airport.
The mole dug a c	leep	in the dirt.
We watched the l	ooats	past the harbour.
I bought a box of	old toys at the	garage
My brother tried	to	my new slinky.

. Ceceocises

Homophones


4.	Word clues.	. Which word matches?				
	a tiny jumping insect with no wings					
		leather straps attached to a horse's bridle				
	a hard stroi	ng metal				
	to run awaı	y or escape				
	an animal t	hat is hunted by another				
Cł	ıallenge v	vords				
5 .	•	challenge word.				
	wear	haul				
	where	rays				
	hire	raise				
	higher	morning				
	hall	mourning				
 6.	Choose it. C	Choose it. Circle and rewrite the correct word to complete the sentence.				
	l eat breakfast in the morning mourning.					
	We enjoyed the warmth of the sun's raise rays.					
	We climbed higher hire up the tree.					
	They have school assemblies in the big haul hall.					
	I didn't know where wear my sister was hiding.					
 7.	Silly sentend	ces. Use as many challenge words as possible to make a silly story.				
	•	3 3 1 3 3				




Lesson 42 · Worksheet 1

The alphabet

1 Complete the alphabet snakes.



2 Draw lines to match.

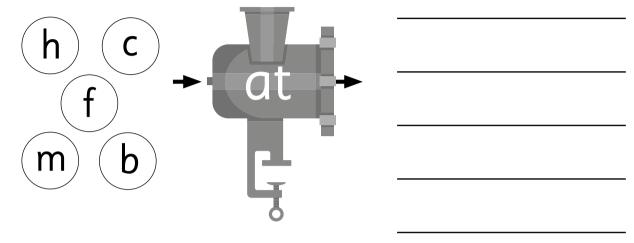


Q-Z


Word families

Lesson 42 · Worksheet 2

1 Join each letter to the **at** machine. Write each word you make.




2 Color the pairs that rhyme.





3 Color the **ap** words.









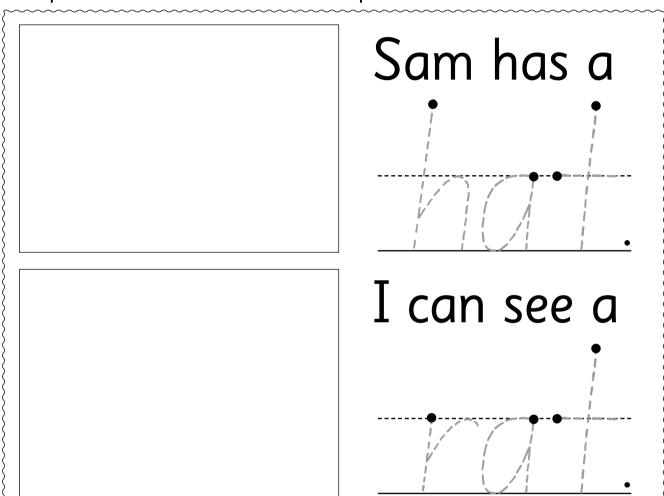
tan



Lesson 42 · Worksheet 3

Read and write

1 Complete each sentence. Draw a picture.



2 Color the correct word. Cross out the wrong word.

The man had a ran nap

She sat in the van.

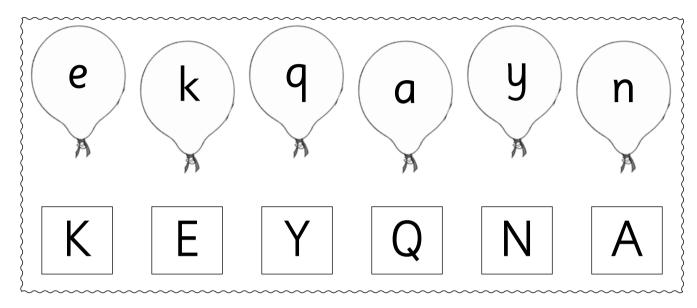


Q-Z

Check

Lesson 42 · Worksheet 4

1 Draw lines to match.



2 Color **at** words = red **an** words = blue.

cat

hat

man

fan

van

rat

pan

tan

3 Complete the sentences.

hat fat can

I _____ see Sam.


She has a _____ .

The rat is ______.




Phonemic awareness

1 Color the pictures that begin with **d**.



2 Match each letter to a picture.



3 Circle every **D**.

D	D	A	D	D
С	D	B	0	J
	Н	low mo	any? _	

Circle every d.

d	С	4	d	C
d	a	e	b	d
	H	low m	any? _	

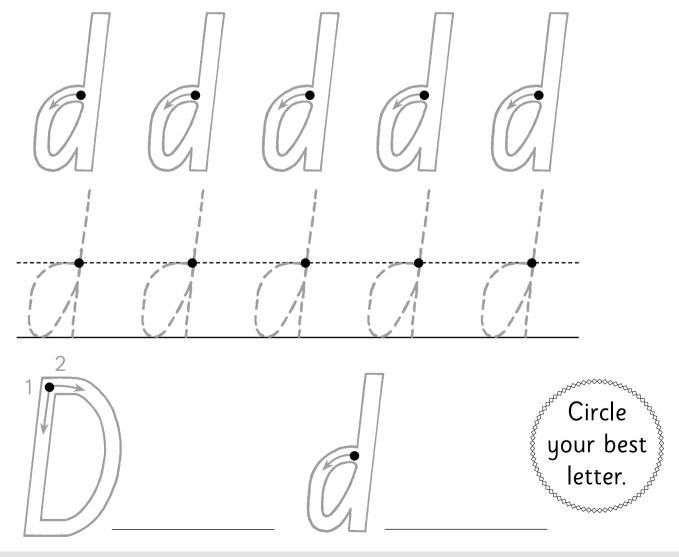
Lesson 23 · Worksheet 2

Handwriting

1 Trace the dinosaurs.




2 Trace and write.





Initial and end sounds

1 Add **d** and read the word.





2 Write words that end with **d**.

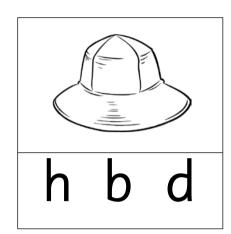
Check

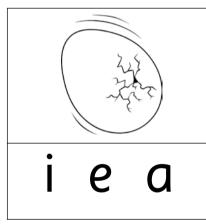


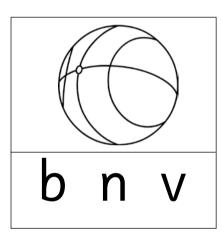
1 Circle the **beginning** sound.

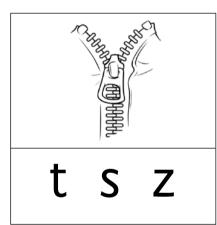





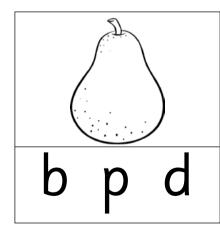


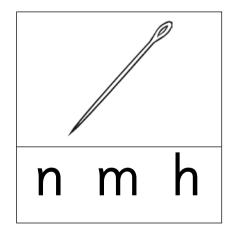












Write three words that use these letters.
a b c d e f h i m n p r s t v z

Unit 8: Pancake Tuesday





batter.

Pancake Recipe

Dry and wet ingredients are mixed together to make pancake batter.

The liquid batter becomes a breadlike pancake after it is cooked. Some people enjoy eating pancakes with maple syrup or fruit.

1 egg

How to make 12 small pancakes You will need:

- 2 Slowly pour the milk
 - mixture into the flour. • 1½ cups of flour Keep stirring all the time until you have a smooth
 - 3 tablespoons of sugar
 - a pinch of salt

• 1 cup of milk

- butter or oil
- a non-stick frying pan, two bowls and a whisk

I In a small bowl, beat the egg with a whisk and add the milk. Place the flour, sugar and salt in a large bowl.



3 Heat a teaspoon of butter or oil in the frying pan. Add 1 large spoonful of batter to the pan.



4 Cook over medium heat until the bubbles pop. Flip the pancake over and cook on the other side until golden brown.





This week in your canteen!

DRINKS

Milk \$1.00

(choc, straw, banana)

Juice \$1.20

(apple, orange or mango)

FRUIT

Apple 20c

Banana 30c

Mandarin 30c

Packet of dried apricots 40c

SANDWICHES

Bread/Roll & Butter 50c

Cheese \$1.80

Chicken \$2.50

Ham \$2.50

Jam \$1.20

Tomato \$1.20

Vegemite \$1.50

Salad \$2.40

Ham and salad \$3.50

Chicken and salad \$3.50

Salad contains: lettuce, carrot, cheese, tomato and beetroot.

Add 10c for a roll.

Add 10c for a toasted sandwich.

HOT FOOD

Pancakes ONLY ON TUESDAYS

40c each or 3 for \$1.00

Fish Bites 30c each

Pizza Pocket \$1.60

Chicken burger with salad \$3.30





In the texts

Read the text on	page 76.
------------------	----------

- a What is the title?
- **b** Answer yes or no. Does the text have:
 - a list of ingredients and tools?
 - numbered steps?
 - steps that tell how, when and where?
 - pictures to match each step?
- **c** What is the text type?
- d What do you learn by reading this text?

2 Read the text on page 77.

- a What is the title?
- **b** Is this text a letter, a list or a poem? Circle one.
- **c** What do you learn by reading this text?
- d Where might you find a text like this?

3 Label the following on pages 76 and 77.

money sandwich lunch bag pen

4 Write captions for these photographs.

boy on page 76:

boy on page 77:



	K	ead and learn		,	7
	1	-	e and fill in the missing w		\dashv
_		a Dry and	ingredients are	together	-1
_		make	batter.		-
		b The dry ingredients	you need are flour,	and	
_		c The wet ingredient	s you need are egg,	and	
	2	Draw and label the	three tools you need to m	ake pancakes.	
					~~
	3		1 to 7 in the boxes to show	<i>w</i> the order of steps.	
		Cook until the bu	ibbles pop.		
_		Heat oil or butter	in the frying pan.		
		Stir.			
		Beat the egg and	milk.		
		Pour the milk mix	ture into the dry ingredients.		
		Flip the pancake	and cook the other side.		
		Add the batter to	the pan.		
	4	In your own words	, tell a classmate how to m	nake pancakes. 太 Done	
				·	





5 Read This week in your canteen! Write how much each item costs.

6 What types of juice can you buy?

7 What food is in a salad? I tt ce, c rr t, ch se, t m to, eet oo .

- 8 What is in the salad that is not a vegetable?
- 9 Can you buy pancakes on Friday?
- O Complete this lunch order.

I would like:

one apple juice

one chicken sandwich _____

one banana

Total: \$

Write the price of each item and the total price for Samson's lunch.
Also, it is kind to write "Thank you" on your lunch order bag.

Name: Samson Ryan

Class: Year 2, Wombat Room



• a goal or aim • a list of materials and equipment needed Your turn steps in order steps that tell how, when and where Write a procedure that shows how to order • steps written as commands • time words lunch from the canteen. • pictures and diagrams. Title: Give your procedure a title that uses the word How. What you need: Write the materials you need to order lunch. Hint: they are on pages 76 and 77. What you do: Write what you do in the order you do it. Number each step.

A procedure tells how to do

something. It has:

Sentences

A sentence can be a question. Do you like pancakes?

A sentence can be a command. Eat those pancakes now!

A sentence can be a statement. Pancakes are yummy.

A sentence can be an exclamation. The pancakes are burning!

I Circle Q, C, S or E to show the type of sentence.

Q = Question C = Command S = Statement E = Exclamation

a We ate all the pancakes. Q C S E

b Are the pancakes ready yet? Q C S E

c Quick, flip the pancake! Q C S E

d Ouch, that pancake is hot! Q C S E

2 Write your own sentences about pancakes.

question

command **L**

statement c

exclamation d

3 A sentence begins with a capital letter.

b Read the steps for making pancakes on page 76.

Circle the capital letter at the start of each sentence.

Done

4 A sentence ends with a full sto	pp, a question mark	or an exclamation	
mark. Draw a line to match each	punctuation mark wit	h its name.	
full stop ?			
exclamation mark •			
question mark			
5 Add punctuation marks to the	ends of these sente	nces.	
a I am making pancakes			
b Watch out, the batter's spilling			
c Would you like maple syrup to	o		
d She ate 25 pancakes			
e It's fun to make pancakes	_		
6 A sentence needs to make sense on its own.			
Answer <i>yes</i> or <i>no</i> .			
	Does it make sense?	Is it a sentence?	
a We made pancakes at school.		\	
b I love pancakes!		<u> </u>	
c On Tuesday		}	
d those pancakes are			
e Add a pinch of salt.		\	
f Can you flip a pancake?		<u> </u>	
g will the pancake?		}	
h She burnt the pancakes.		\	
i It's hot because			

My stuff

Interesting things I've read, seen or done lately.

Books read

poetry
cool games
photos

UNIT 7: DRY AND WET AND DRY AGAIN

696

The best part was

The hardest part was

The easiest part was

Most interesting fact

1 2 3 4 5 6 7 8 9 10

Unit 8: Pancake Tuesday



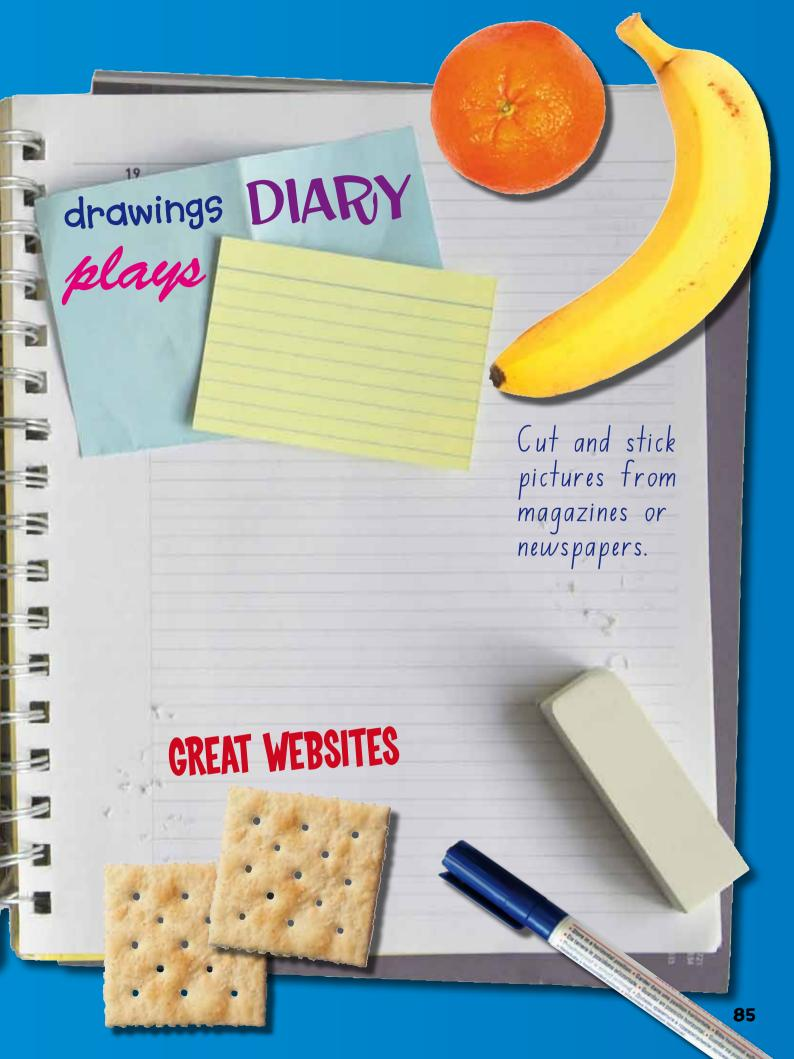
The best part was

The hardest part was

The easiest part was

Most interesting fact

2 3 4 5 6 7 8 9 10



Assessment: Units 7 and 8

Print your name here:

(First name)

(Family name)

This is a test to see how well you understand what you have read, and to see what you know about using language, spelling and punctuation. It is also a writing test.

Instructions

Read each question carefully. Some questions will ask you to read a text from another page in this book before answering. There are three different ways to show your answer.

- Shade the bubble next to the correct. answer.
- Write a word in a box. answer
- Write a number in a box

Use a pencil. **DO NOT** use a pen. If you make a mistake, rub it out and try again.

Start of test

Read Seasons in Kakadu National Park, Australia on page 69, and answer questions 1 to 4.

- The season that comes after Banggerreng is
 - O Yegge.
 - O Gudjewd.
 - Gunumeleng.
- The magpie geese get fat in
 - Yegge.
 - Wurrgeng.
 - Gunumeleng.
- A good time for hunting snakes is
 - O Gurrung.
 - Wurrgeng.
 - Gunumeleng.

- The Kakadu region is
 - always dry.
 - the dry season.
 - opart of the Northern Territory.
- How many syllables are in the word *magpie*?
 - O two
 - three
 - O four
- 6 How many syllables are in the word waterlily?
 - O two
 - three
 - O four

7	How many syllables are in the word Kakadu? two three four	13	Wash the dishes now! ○ question ○ command ○ exclamation
the	ad questions 8 to 10, and write conjunction from each sentence the box.	14	Help, it's spilling!○ command○ statement○ exclamation
8	There was lots of rain and it flooded.	the	ad questions 15 to 18, and choose punctuation mark missing from ch sentence.
9	It rained so the grasshoppers came out.	15	They ate the pancakes_ ○ full stop (.) ○ exclamation mark (!) ○ comma (,)
10	There is a dry season, then there is a wet season.	16	Why did you make pancakes_ ○ question mark (?) ○ full stop (.) ○ comma (,)
	ad questions 11 to 14, and choose type of each sentence.	I 7	Yuck, I hate pancakes_ ○ full stop (.) ○ exclamation mark (!) ○ comma (,)
II	She made pancakes.○ question○ command○ statement	18	You need egg_milk and flour to make pancakes. ○ full stop (.) ○ exclamation mark (!)
12	Can I help you? ○ question ○ statement ○ exclamation		o comma (,)

Assessment: Units 7 and 8

The spelling mistakes in these sentences have been circled. Write the correct spelling for each circled word in the box.

19	Slowly (por) the mixture into the	ie flour
20	Flip the pancake ova.	
21	This is in yor canteen.	
22	The pancake recipe on page 76	is a
	narrative.recount.	
	o procedure.	
23	The pancake recipe tells you	
	all about pancakes.how to make pancakes.	
	• who likes pancakes.	
24	Which word completes this sen	
	The magpie geese arefa	it.
	got	
	O get	
	getting	

25 Write a procedure that tells how to make a sandwich.

Tips

- Use dot points to list tools and ingredients.
- Write ingredients in the order they are needed.
- Write steps in the right order.
- Number each step.
- Draw a picture for each step on a separate piece of paper.

How to Make a Sandwich

What you need:

What you do:	Ingredients	Tools
What you do:		
	What you do:	